Features and Benefits

Frequency range: 10-52MHz Supply voltage: 1.8V/2.5V/3.3V Steady current: 1.5-2.0mA Max Output waveform: Clipped Sinewave

Frequency stability vs. operating temperature: ±2.0ppm

Aging: ±1.0ppm per year

Phase noise@1KHz: -135dBc/Hz
Operating temperature: -30°C to +85°C

Size: 2 5x2.0x0.8mm

Typical Applications

Indoor Positioning System

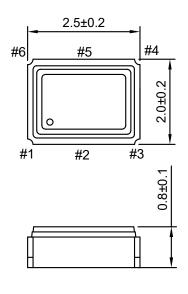
Description

TCXO2520AT offers wide temperature operation from -30°C to +85°C with outstanding frequency stability and low phase noise performance.

Mechanical Drawing & Pin Connections

Drawing No:

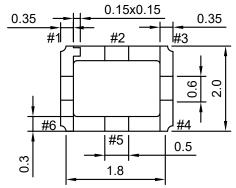
MD2200('-1

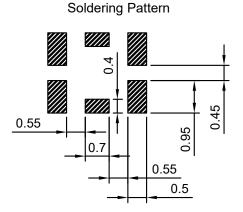


PIN	Function
#1	TCXO: GND
	VC-TCXO: Vcontrol
#2	N.C. or GND
#3	GND
#4	Output
#5	N.C. or GND
#6	Vcc

Unit in mm

1mm = 0.0394 inches







Dynamic Engineers Inc."

2550 Gray Falls Dr., Suite#128, Houston, TX, 77077 USA TEL: 1-281-870-8822 EMAIL: Sales@DynamicEng.com

H7 LC &) &\$5 H
High precision TCXO

Specifications

Oscillator	Sym	Condition	Value			11-24	N
Specification			Min.	Тур.	Max.	Unit	Note
Operational Frequency	F _{nom}		10		52	MHz	
RF Output							
Signal Waveform			Clipped sinewave				
Output Level			8.0			Vp-p	
Output Load			10Kohm//10pF				
Power Supply							
Supply Voltage	Vcc		1.8, 2.5, 3.3		.3	V	
		10MHz-29.99MHz			1.5	mA	
Current Consumption		30MHz-39.99MHz			1.7	mA	
		40MHz-52.00MHz			2.0	mA	
Frequency Adjustment Range							
Absolute Pulling Range (APR)		Vcc=1.8V	±8		±13	ppm	
Absolute Fulling Range (AFR)		Vcc=2.5V or 3.3V	±9		±15	ppm	
Control Voltage	V _c	Vcc=1.8V	0.1	0.9	1.7	V	
	V C	Vcc=2.5V or 3.3V	0.5Vcc ± 1V		V	V	
Frequency Stability	<u> </u>		<u>, </u>			 	
Frequency stability vs. temperature					±2.0	ppm	
Frequency stability vs. voltage change					±0.2	ppm	
Frequency stability vs. load change					±0.2	ppm	
Frequency Tolerance		at 25℃			±1.5	ppm	
Aging 1st Year					±1.0	ppm	
Phase Noise		1kHz		-135		dBc/Hz	
Environmental, Mechanical Conditions							
Operating temperature range	-30°C to +85°C						
Storage temperature range	-40°C to +	-85°C					