

Dynamic Engineers Inc.

2550 Gray Falls Dr., Suite#128, Houston, TX, 77077 USA TEL: 1-281-870-8822 EMAIL:Sales@DynamicEng.com

H7 L C &) &) @I A < n!mln

UHF Temperature Compensated Crystal SMD Oscillator

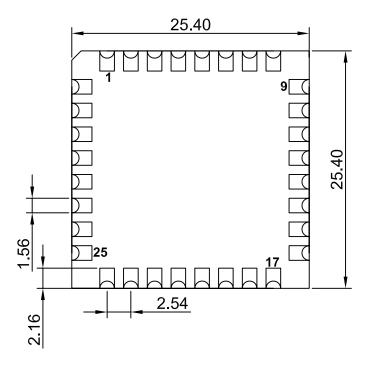
Features and Benefits

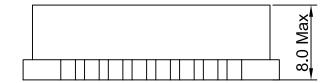
UHF temperature compensated crystal SMD oscillator Up to ±0.5ppm stability over operating temperature 500 to 2500MHz frequency range Low phase noise up to -150 dBc/Hz @ 1 MHz

Typical Applications

Mobile Radio Communication Equipment

Mechanical Drawing & Pin Connections





Drawing No:MD160084-1

Pin Connection:

Pin#	Symbol	Function
1	LD	Lock detect
2	Vc	Control voltage(EFC)
19	RF OUT	RF OUT
22	NC	No connection
31,32	Vs	Supply voltage
Others	GND	Ground,case

3

Unit: mm

1mm=0.039inch



Dynamic Engineers Inc.

2550 Gray Falls Dr., Suite#128, Houston, TX, 77077 USA TEL: 1-281-870-8822 EMAIL:Sales@DynamicEng.com

H7 LC&) &) @I A < n!mln

UHF Temperature Compensated Crystal SMD Oscillator

Specifications

Oscillator	Sym	Condition		Value		Unit	Note
Specification	win. Typ.		Тур.	Max.		Note	
Frequency Range	F_0		500		2500	MHz	
RF Output			ı				
Output Wave Form			,	Sine wave			
Load	R_L	±5%		50		Ω	
Output Level			+10			dBm	Up to +24 dBm available
Harmonics					-30	dBc	
Spurious					-80	dBc	
PLL Products					-60	dBc	
Phase Noise @ 1000 MHz		@10 kHz			-110		
(Please consult DEI for phase		@ 100 kHz			-130	dBc/Hz	
noise of other frequencies)		@ 1 MHz			-150		
Power Supply							
Voltage	Vs		4.75	5.00	5.25	V	
Current Consumption				150	200	mA	
(depends on output frequency)				130		ША	
Lock Detect Output LD		Out of lock		0	1.5	V	
(Internal PLL with TCXO reference)		Locked	3.5	5		V	
Frequency Adjustment Range							
Electronic Frequency Control (EFC)			±5			ppm	
EFC Voltage	V _C		0.5 2.5 4.5		V		
EFC Slope (Δf/ΔV _C)			positive				
EFC Input Impedance			100	100		kΩ	
Frequency Stability							
VS. Tolerance @+25°C					±1.0	ppm	
VS. over operating temperature			±0.5		±3.0	ppm	Please refer to
range			±0.5			ррііі	Options Tables
VS ±5% change in supply voltage	Vs				±0.2	ppm	Pushing
Long Term Aging A er year				±1	±2	ppm	
	Environmental Conditions						
Parameter	Reference Std.						
Operating temperature range	-40°C to +85°C or -20°C to +70°C						
Storage temperature	-55°C to +125°C						
Enclosure (L x W x H)	25.4 x 25.4 x 8 max. (mm)						
Weight							
Packing	Palette						

Note: Terminology and test conditions are according to IEC60679-1 and MIL-PRF-55310, unless otherwise stated

Absolute Maximum Ratings

Parameter	Sym.	Condition	Min.	Max.	Unit
Supply Voltage	Vs	V _S to GND	-0.5	V _S + 10%	V
Control Voltage	V _C	V _C to GND	-0.5	+7	V
Storage temperature			-55	+125	°C



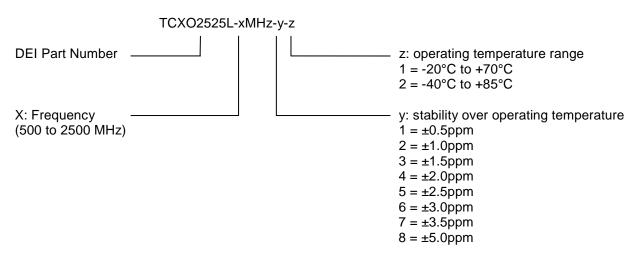
H7 LC&) &) @I A < n!mln

UHF Temperature Compensated Crystal SMD Oscillator

Handling and Test

Parameter	Procedur	Condition	
Electrostatic Discharge (ESD)			
THD Devices	IEC60749-26	HBM	2000V
SMD Devices	IEC60749-27	MM	200V
Washable	No		
ROHS-Compliant	Yes	•	

Ordering Code



Example

TCXO2525L-1000MHz-1-1
Frequency = 1000 MHz
Stability Over Operating Temperature Range = ±0.5ppm
Temperature Range = -20°C to +70°C

Pin Connections

Pin #	Symbol	Function		
1	LD	Lock Detect		
2	V _C	Control Voltage (EFC)		
19	RF OUT	RF Output		
22	D.N.C	Do Not Connect		
31, 32	Vs	Supply Voltage		
All others GND		Ground, case		



H7 LC&) &) @I A < n!mln

UHF Temperature Compensated Crystal SMD Oscillator

Environmental Conditions

Test	IEC 60068 Part	IEC 60679-1 Clause	MIL- STD- 202G Method	MIL- STD- 810F Method	MIL- PRF- 55310D Clause	Test Conditions (IEC)
Sealing Tests (if applicable)	2-17	5.6.2	112E		3.6.1.2	Gross leak; Test Qc, Fine leak; Test Qk
Solderability Resistance to soldering heat	2-20 2-58	5.6.3	208H 210F		3.6.52 3.6.48	Test Ta Method 1 Test Td, Method 2 Test Td, Method 2
Shock*	2-27	5.6.8	213B	516.4	3.6.40	Test Ea, 2 x per axes 100g 6ms half-sine pulse
Vibration, sinusoidal*	2-6	5.6.7.1	201A 204D	516.4-4	3.6.38.1 3.6.38.2	Test FC, 30 min per axes
Vibraton random*	2-64	5.6.7.3	214A	514.5	3.6.38.3 3.6.38.4	Test Fdb
Endurance tests - Aging - Extended aging		5.7.1 5.7.2	108A		4.8.35	30 days @ 85°C, OCXO @ 25°C 1000h, 2000h, 8000h @ 85°C

Other environmental conditions information available upon request.