Features and Benefits

Frequency range: 5MHz-100MHz Supply voltage: 2.5V/2.8V/3.0V/3.3V

Current: 10mA Max.
Output waveform: CMOS

Frequency stability vs. temperature: ±0.05PPM-1PPM

Aging: ±1PPM per year

Phase noise: -152dBc/Hz@100KHz: Operating temperature: -40°C to +85°C

Size: 5x3.2x1.7 mm

Typical Applications

Portable Wireless Communications Mobile Test Equipment Radio SATCOM System

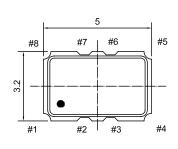
Description

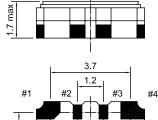
TCXO5300BT-HS_CMOS is the high stability and low phase noise small size TCXO. It can be widely used in the portable communication devise.

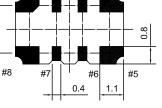
Mechanical Drawing & Pin Connections

Drawing No:

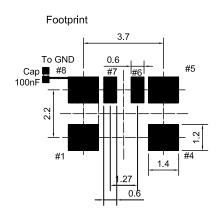
MD150017-8







Unit in mm 1mm = 0.0394 inches



Pin Function

#1	Vc(EFC) *
#2	N.C. or GND
#3	N.C. or GND
#4	GND
#5	Output
#6	Tri-state or N.C.
#7	N.C.
#8	Vcc

*For control voltage version

TCXO5300BT-HS_CMOS

High Stability and Low Phase Noise TCXO

Specifications

Specification Operational Frequency RF Output Output Waveform Output Level High Output Level Low Output Load	f ₀	Condition	Min. 5 0.9*V _{cc}	CMOS	Max. 100	MHz	
Output Waveform Output Level High Output Level Low	f ₀			CMOS	100		
Output Waveform Output Level High Output Level Low			0.9*V _{cc}	CMOS		V	
Output Level High Output Level Low			0.9*V _{cc}	CMOS		\/	
Output Level Low			0.9*V _{cc}			\/	
						-	
Output Load		DINI//OLL I			0.1*V _{cc}	V	
		DIMINO I I I	5		15	pF	
Tri-state function		PIN#6 high or open	Pin#5 oscillation				
TII-State function		PIN#6 low or GND	Pin#5 high impedance				
Power Supply							
Voltage	Vcc	±5%		3.3		V	See ordering section
Current					10	mA	
Frequency Control							
		For 2.5V Vcc	0.25	1.25	2.25	V	
Control Voltage Range	-	For 3.3V V _{cc}	0.5	1.5	2.5	V	-
Tuning Range		Positive slope	±5			ppm	See ordering section
EFC input impedance			100			Kohm	
Frequency Stability						_	
Tolerance		@+25°C			1.0	ppm	
Versus Temperature							See ordering
Reference to (FMAX+FMIN)/2					±0.1	ppm	section
Versus Aging@+40°C		1 st year			±1.0	ppm	
G-sensitivity		Per axis			2.0	ppb/g	
	_	10 Hz		-83			
Dhasa naisa (tun)		100 Hz		-110			
Phase noise (typ.)	_	1 KHz		-135		dBc/Hz	For 40MHz
	_	10 KHz		-148			
		100 KHz		-152			
Environmental Conditions							
Operating temperature range	е	See ordering section					
Storage temperature range		-55°C to +110 °C					
Reflow Profiles as per IPC/JEDEC J-STD-020C		≤260°C over10 sec. Max.					

Note: Unless otherwise specified conditions are @+25 °C

TCXO5300BT-HS_CMOS

High Stability and Low Phase Noise TCXO

Ordering Information

 TCXO5300BT-HS-XXMHz_CMOS
 01
 02
 03
 04

 Group
 Code

For example, TCXO5300BT-HS-10MHz_CMOS-1141 denotes the TCXO has the following specifications:

Temperature Range: -20°C to +70°C Stability Over Temperature: ±0.05 ppm Supply Voltage: 3.3V

Pulling Range: No control voltage function

01	Temperature Range
Code	Specification
1	-20°C to +70°C
2	-40°C to +85°C
3	-40°C to +95°C
4	-40°C to +105°C
5	-55°C to +85°C

02	Frequency Stability				
Code	Specification				
1	±0.05 ppm				
2	±0.1 ppm				
3	±0.20 ppm				
4	±0.25 ppm				
5	±0.5 ppm				
6	±1.0 ppm				

03	Supply Voltage
Code	Specification
1	2.5 V
2	2.8 V
3	3.0 V
4	3.3 V

04	Pulling Range				
Code	Specification				
1	No Control Voltage				
2	±5.0 ppm				
3	±8.0 ppm (2.5V V _{cc})				
4	±10 ppm (3.3V Vcc)				

Frequency Stability vs. Temperature

Temperature range		Frequency Stability					
[°C]	±0.05 ppm	±0.10 ppm	±0.20 ppm	±0.25 ppm	±0.5 ppm	±1.0 ppm	
-20°C to +70°C	On Request	Available	Available	Available	Available	Available	
-40°C to +85°C	On Request	Available	Available	Available	Available	Available	
-40°C to +95°C	Not Available	Not Available	On Request	On Request	On Request	Available	
-40°C to +105°C	Not Available	Not Available	On Request	On Request	On Request	On Request	
-55°C to +85°C	Not Available	Not Available	Not Available	On Request	On Request	On Request	