

Dynamic Engineers Inc.

2550 Gray Falls Dr., Suite#128, Houston, TX, 77077 TEL: 1-281-870-8822 EMAIL: Sales@DynamicEng.com

Features and Benefits

Low phase noise Linear tuning characteristics Low pushing / Low pulling Aqueous washable

Typical Applications

SATCOM Point –to-Point Receiver Radio Test Equipment MMDS Radar WiMax

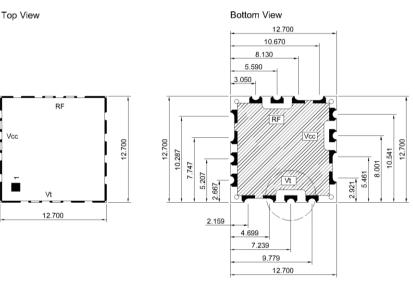
Specifications

Parameter		Units	Min.	Typical	Max.
Operating Frequency Range		MHz	950		1150
Output Power		dBm		4	
Phase Noise	@10kHz offset	dBc/Hz		-112	
Tuning Voltage (Vt)		Vdc		1-12	
Tuning Voltage Sensitivity (Kv)		MHz/V		21	
2nd Harmonic Suppression		dBc		-20	
Power Supply	Voltage	Vdc		5	
(Vcc)	Current	mA		27	
Operating Temp. Range		°C	-40		+85

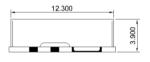
Mechanical Drawing & Pin Connections

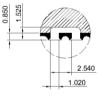
Drawing No: MD140084-1

Foot Print



Side View





9.650 7.110 4.570 2.030 Ŵ 10.541 10.287 8.001 7.747 5.461 5.207 Ø 2.667 2.921 0.800 0.900 2.921 5.461 8.001 9.781 10.541 11.301



Dynamic Engineers, Inc.

1

Dynamic Engineers reserves the right to make changes to the company datasheet(s) along with other information contained inside; such as data tables and graphs without notification to potential customers who may have earlier revisions in their possession.