Low Phase Jitter Small Size VCXO

## **Features and Benefits**

Frequency range: 10MHz Supply voltage: 3.3V Steady current: 50mA Max Output waveform: LVPECL Frequency tolerance: ±50ppm Pulling range: ±50ppm

Operating temperature: -40°C to +85°C

Size: 3.2x2.5x0.9mm

#### **Typical Applications**

High-speed ethernet Fiber channel HDTV ATM Set-top box WiMAX Server SAS SATA

#### **Description**

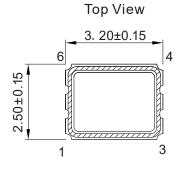
The VCXO3225AL-LVPECL-10MHz-221 is designed for applications where exceptional frequency stability and timing is required.

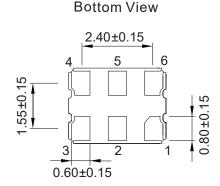
It has both excellent temperature performance and frequency stability.

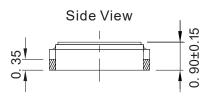
These characteristics make it an excellent choice for timing applications.

# **Mechanical Drawing & Pin Connections**

Drawing No: MD240045-2







PIN	Function
#1	Control Voltage
#2	OE/Tri-State
#3	GND
#4	Output
#5	Complementary Output
#6	Supply Voltage

Unit in mm 1mm = 0.0394 inches



# Dynamic Engineers Inc.

2550 Gray Falls Dr., Suite#128, Houston, TX, 77077 USA TEL: 1-281-870-8822 EMAIL: Sales@DynamicEng.com

### VCXO3225AL-LVPECL-10MHz-221

Low Phase Jitter Small Size VCXO

# **Specifications**

Oscillator	Cum	Condition	Value			Unit	Note
Specification	Sym		Min.	Typ.	Max.	Unit	Note
Frequency Range	F <sub>nom</sub>			10		MHz	
RF Output							
Signal Waveform				LVPECL			
Output Load	R <sub>L</sub>			50ohm into Vcc-2V			
H-Level Voltage	V <sub>H</sub>		V <sub>cc</sub> - 1.025V			V	
L- Level Voltage	V <sub>L</sub>				V <sub>CC</sub> - 1.62V	V	
Duty Cycle			45		55	%	
Rise/Fall time					1	nS	
Power Supply							
Supply Voltage	V <sub>cc</sub>			3.3		V	
Start up Time	T <sub>up</sub>				10	mS	
Current					50	mA	
Frequency Adjustment Range							
EFC voltage			0.3		3.0	V	
Electronic Frequency Control (EFC)			±50			ppm	
Input Impedance			1			ΜΩ	
Linearity					10	%	
Frequency Stability					<del> </del>		
Frequency Tolerance				±50		ppm	
Environmental, Mechanical Conditions							
Operating temperature range	-40°C to +85°C						
Storage temperature range	-55°C to +12	25°C					